PPA(-S)(-W) PPB(-S)(-W) PPC(-S)(-W)



Ceiling/Wall Projector Mount with Adjustable Extension

For Multimedia Projectors up to 50 lb (22 kg)

PPA and PPB projector mount models are the only projector mounts that offer ceiling and wall mounting options in one out-of-the-box solution while the PPC model delivers a flexible drop length for ceiling mounted projectors. These versatile, ready to install mount models offer the convenience of installation to the ceiling or the wall and provide drop length options without the need of additional accessories. These mount models provide the first true comprehensive projector mounting solution in a single package.



Max load: 50 lb (22 kg)

FEATURES

- Continuous channel design for uninterrupted drop length or wall extension adjustments
- Three adjustable extension lengths:

PPA models: (ceiling/wall) 12.75"-17.78" (324-452 mm) 9.95"-14.06" (253-357 mm)

PPB models: (ceiling/wall) 16.75"-25.68" (425-652 mm) 13.95"-21.94" (354-557 mm)

PPC models: (ceiling only) 23.2"-37.89" 9589-962 mm)

- Safety catch designed into extension to ensure user and equipment safety
- Mounts to ceiling or wall (according to model) with included wall mount interface
- Spider® Universal Adapter Plate extends up to 17.63" (448 mm) to fit most projector models
- Internal cable management within channels for clean, clutter-free appearance
- Includes hardware for installation to a wood joist or concrete
- Specifications:

Tilt: +30°/-5° Roll: ±20° Swivel: ±20°





Safety Catch Mechanism



Wall Adapter Included with PPA & PPB









Model Numbers

WARRANTY: Limited 5-year

PPA(-S)(-W):	Ceiling/Wall Projector Mount with Adjustable Extension
PPB(-S)(-W):	Ceiling/Wall Projector Mount with Adjustable Extension
PPC(-S)(-W):	Ceiling Projector Mount with Adjustable Extension

Product Specifications

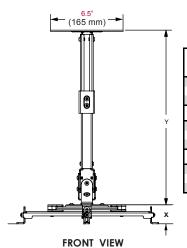
	DIMENSIONS (W x H x D) with adapter plate	PRODUCT WEIGHT	LOAD CAPACITY	FINISH	AVAILABLE COLORS
PPA(-S)(-W)	8.5"-17.63" x 12.75"-17.78" x 8.5"-17.63" (216-448 x 324-452 x 216-448 mm)	4.82 lb (2.18 kg)		Scratch	PPA: Black PPA-S: Silver PPA-W: White
PPB(-S)(-W)	8.5"-17.63" x 16.75"-25.68" x 8.5"-17.63" (216-448 x 425-652 x 216-448 mm)	5.5 lb (2.49 kg) 50 lb (22 kg)		resistant fused	PPB: Black PPB-S: Silver PPB-W: White
PPC(-\$)(-W)	8.5"-17.63" x 23.2"-37.89" x 8.5"-17.63" (216-448 x 589-962 x 216-448 mm)	6.23 lb (2.83 kg)		ероху	PPC: Black PPC-S: Silver PPC-W: White

Package Specifications

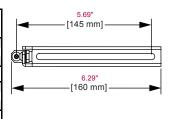
	PACKAGE SIZE (W x H x D)	PACKAGE SHIP WEIGHT	PACKAGE	UPC CODE	PACKAGE CONTENTS	UNITS IN PACKAGI
PPA(-S)(-W) 12.06" x 4.25" x 9.31" (306 x 108 x 236 mm)		6.59 lb (2.99 kg)	PPA: PPA-S: PPA-W:	735029255383 735029255390 735029255406	Wall/ceiling plate, adjustable extension columns, ceiling/ wall connection brackets, PPF Projector Mount, Spider®	
PPB(-S)(-W)	12.06" x 4.25" x 9.31" (306 x 108 x 236 mm)	7.05 lb (3.2 kg)	PPB: PPB-S: PPB-W:		wall connection brackets, PPF Projector Mount, Spider® Universal Adapter Plate, mounting and projector attachment hardware, assembly instructions	1
PPC(-S)(-W)	19.37"x 4.37" x 10" (492 x 111 x 254 mm)	7.96 lb (3.61 kg)	PPC: PPC-S: PPC-W:		Ceiling plate, adjustable extension column, ceiling connection bracket, PPF Projector Mount, Spider Universal Adapter Plate, mounting and projector attachment hardware, assembly instructions	

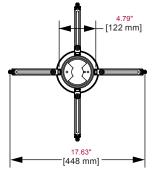
Accessories

ACC-EXC(S)(W): Extension Column



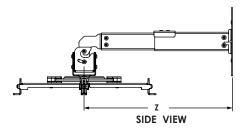
PPA, PPB, PPC HEIGHT				
RANGE X	MINIMUM	MAXIMUM		
PPA	1.23" (31 mm)	2.23" (57 mm)		
PPB	1.23" (31 mm)	2.23" (57 mm)		
PPC	1.23" (31 mm)	2.23" (57 mm)		
RANGE Y	MINIMUM	MAXIMUM		
PPA	11.54" (293 mm)	15.64" (397 mm)		
PPB	15.54" (322 mm)	23.54" (525 mm)		
PPC	21.99" (589 mm)	35.75" (908 mm)		
RANGE Z	MINIMUM	MAXIMUM		
PPA	9.95" (253 mm)	14.06" (357 mm)		
PPB	13.93" (354 mm)	21.95" (558 mm)		
PPC	n/a	n/a		

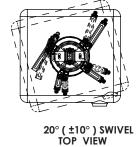


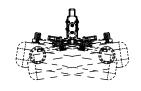


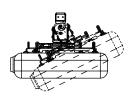
All dimensions = inch (mm)

TOP VIEW OF ADAPTER PLATE









20°(± 10°) ROLL

35 (-5/+30) TILT SIDE VIEW

ARCHITECTS SPECIFICATIONS

The Ceiling/Wall Mount shall be Peerless models PPA; PPB; PPC and shall be located where indicated on the plans. It shall feature adjustable +30°/-5° tilt.

It shall be constructed of heavy gauge cold rolled steel and finished with scratch resistant Black, Silver or White Fused Epoxy.

Assembly and installation shall be done according to instructions provided by the manAufacturer.

Peerless Industries, Inc. ■ 3215 W. North Avenue ■ Melrose Park, IL 60160 ■ (800) 865-2112 ■ (708) 865-8870 ■ Fax: (708) 865-2941 ■ www.peerlessmounts.com